





Cat® C4.4 ACERT™ Engine	Standard	Backhoe Digging Depth	
Gross Power ISO 14396	70 kW	Digging Depth, SAE Maximum	
Net Power ISO 9249	66 kW	Standard Stick 4278 mm	
Weights		E-Stick Retracted – 4.26 m	4281 mm
Operating Weight	8425 kg	E-Stick Extended – 4.26 m	5274 mm

428F2 Features

ECO Mode

A new feature for the F2 Series machines, integrated into the heart of the machine it is able to adjust key functions to save fuel and allow the machine to deliver high powered performance.

Product Link™

A feature that really allows you to get the most from your Cat Backhoe Loader; set a virtual boundary, compare idle and working times, and view accurate fuel usage. These with many other features provided through the Product Link option will really help you get the highest possible productivity from your machine and stay in control.

Cab and Controls

The introduction of the new cab to the Cat Backhoe Loader provides a comfortable and easy to use operator environment. With the ability to customize your experience, the all new cab allows the operator to perform in greater comfort and enjoy the latest technologies available on today's generation of backhoe loaders.

Powerful Hydraulics

The F2 Series machines really make an impact. High pump flow in a superior hydraulic system allow the operator excellent hydraulic performance at their fingertips.

Electro-Deposition Coating

At Caterpillar we believe in built in quality. The 428F2 has been treated with an electro deposited (E-Coat) primer which completely seals the metallic components of the machines structure.



Contents

Operator Station	4
Power Train	6
Hydraulics	8
Parallel Lift Loader	9
Backhoe	10
Work Tools	11
Serviceability	12
Customer Support	13
Specifications	14
Standard and Optional Equipment	18




Caterpillar has a well proven history in the construction equipment industry and has been producing the highest quality machines for 90 years, making progress possible and driving positive and sustainable change on every continent. For 30 years Caterpillar has produced the British built backhoe loader. From the A Series to this new F2 Series we have produced machines that are designed with the operator in mind, providing reliability, power and a quality operator environment. We have combined 30 years of passion, expertise and experience to create the latest Backhoe Loader offering from Caterpillar, the F2.

Operator Station Seen, Not Heard


0

0



The Class Leading Operator Environment Just Got Better

- 74 dB(A) internal sound level across the range no matter the engine option.
- Heated seat to keep the operator warm no matter what the conditions are.
- Fantastic layout of switches and controls provide an ergonomic and comfortable operating environment all day long.
- An all new information display cluster will allow the operator to access information about the machines health and the new trip computer will provide performance information.
- A redesigned roof cap provides the operator with superior visibility to the loader at maximum dump height, from the comfort of the seat.
- The A-post mounted exhaust allows great forward visibility. The exhaust has been angled backwards, parallel to the A-Post, to minimize any impact on visibility.
- Secure your investment with the Cat Backhoe Loader security system designed specifically for the Cat Backhoe Loader, this device will keep your investment secure, while providing easy access for up to 25 specified people.
- The loader control now gives you more power at your fingertips: Differential lock, transmission neutralizer and auxiliary control.



The 428F2 is fitted with mechanical controls providing low effort operation, with the ability to choose between ISO (Excavator) or SAE (Backhoe) control patterns. Providing easy and safe operation for operators of any experience or ability.

The Proven C4.4 ACERT Engine Delivers Reliable Power on Demand

- A powerful 70 kW power unit provides excellent performance for all applications.
- Outstanding fuel economy, contributes to low owning and operating costs.
- A robust aftertreatment solution reduces emissions without compromising performance.
- To meet EU Stage IV emission standards the Cat Backhoe Loader utilizes the latest emissions technology available, including Diesel Exhaust Fluid.

ECO Mode

The F2 Series of Cat Backhoe Loaders have an all new Advanced Power Management System (APMS).

- The APMS allows the operator to set the machine to ECO mode providing excellent fuel savings.
- Providing the perfect balance between power and economy, the APMS enables fuel saving with no impact on productivity.

Axles and Differential Lock

The F2 Series of Cat Backhoe Loaders boast heavy duty Cat axles.

- Providing high durability, low noise levels and superb traction on uneven surfaces.
- Three chamber system provide constant lubrication of the heavy duty running gear and bearings on all gradients.
- 100% locking differential is fitted as standard on the Cat Backhoe Loader, ensuring maximum traction in all conditions.


Power Shift Transmission

This optional six speed transmission will perfectly match itself to the application, carefully selecting the appropriate gear whether you're driving between job sites or using the loader function. Now the gear box has been tweaked, smoothing gear shifts and extending the top gear providing a more efficient and comfortable driving experience.

Torque Lock-Up

The lock-up torque converter provides a direct ratio between power pack and driveline when in the roading gears. This results in a 16% decrease in fuel consumption and an 11% increased average speed. The lock-up torque converter is an invaluable addition for those traveling between job sites.





Power Train Powerful, Proven, Efficient









Hydraulics Unmatched Performance

Powerful Load Sensing Hydraulic System

Intelligent hydraulics provide the right amount of power at the right time. Load sensing, closed center hydraulic system, actively matches hydraulic power and flow, allowing full hydraulic forces at any engine speed.

- Flow-sharing valves actively manage the flow of oil between each function of the machine. When the operator demands multiple operations the machine responds, providing smooth, effortless operation.
- Electronic Torque Limiter on the machine helps to provide perfect synchronization between the engine, transmission and hydraulic system.
- Cat Backhoe Loaders have always provided a superior solution and this machine is no different. A high capacity variable displacement piston pump allows for perfect matching of power and operator demand, providing power when it is needed as well as great fuel economy.
- The operator has the ability to adjust the flow to the auxiliary lines. This means the machine can be tailored to the operators preference or to perfectly match machine and work tool.











Parallel Lift Loader Reaching New Heights

Loader Performance

The proven design of the F2 loader provides ultimate performance. This machine makes light work of lifting and loading.

- Parallel lift loader arms offer excellent forward visibility and self leveling, ensuring excellent material retention throughout the lift and lower cycles.
- Ride Control option offers loader suspension to improve ride comfort when moving around the job site or transporting the machine on the road. There is also the added benefit of increased material retention providing an invaluable boost in productivity.
- The Return to Dig system returns the bucket to level great for applications with repetitive work cycles.



Backhoe Built for the Task

Excavator Style Backhoe

Whether close-up truck loading or digging over obstacles, the iconic excavator style boom tackles the toughest jobs with ease. Combine this versatility with powerful breakout forces, controllability, a flow-sharing hydraulic system and the 428F2 is capable of high levels of productivity with minimum effort. The boom is a narrow design, ensuring maximum visibility to the work tool and ground.

Extendible Stick

The 428F2 is available with an extendible stick that increases dig depth and reach capability increasing the machines versatility and utilization, reducing the amount of machine repositioning and therefore reducing site damage. A sliding inner section design helps to ensure the wear pads remain as dirt free as possible, extending adjustment and replacement intervals. Auxiliary lines, for operating hydraulic work tools, have been routed so that they are protected from damage when working in the narrowest of trenches.

Side Shift Frame

The F2 Series Side Shift Frame has exterior locking clamps, with no disassembly needed when servicing. The frame is a solid design with E-Coat protection, this prevents material build up in the frame and reduces the risk of rust, increasing the life of the frame.

Cat Cushion Swing

The 428F2 is equipped with Cat Cushion Swing, which enables very fast trenching by damping the boom oscillation during trenching cycles.

Powered Side Shift (optional)

Provides a hydraulic service to allow the operator to easily position the backhoe across the full width of the Side Shift Frame. Ideal for use in areas with minimal space and utility applications such as gas, electrical, and telecoms.





Work Tools A Solution for Every Job

Loader Loader Buckets

General Purpose loader buckets are available as well as the hydraulically operated Multi Purpose bucket. These come in a range of sizes from 0.96 m³ to 1.3 m³.

Other Available Loader Tools include:

- Brooms
- Material Handling Arms
- Truss Booms
- Forks
- Blades

Backhoe

Excavating Buckets

Cat Work Tools provide a range of buckets in various sizes. It is easy to find the correct bucket for the application with a range including:

- Standard Duty
- Heavy Duty
- High Capacity
- Rock
- Ditching

Other Available Backhoe Tools include:

- Cold Planers
- Hammers
- Augers
- Vibratory Compaction Plates

Backhoe Quick Coupler

Manual or Hydraulic backhoe couplers make rear tool exchange quick, easy and safe. New Cat dual lock couplers have a self adjusting wedge design to ensure a tight fit. They also feature a safety lock which automatically engages.







Daily Service Points

Caterpillar understands that the easier a task is the more likely it is to be done. We have ensured that servicing the Cat Backhoe Loader is as simple as it can be. All daily check points are grouped together and are easy to access. Sealed for life axles and driveshafts remove the need for operators to grease the time consuming and awkward areas below the machine.

Hinged Cooling Pack

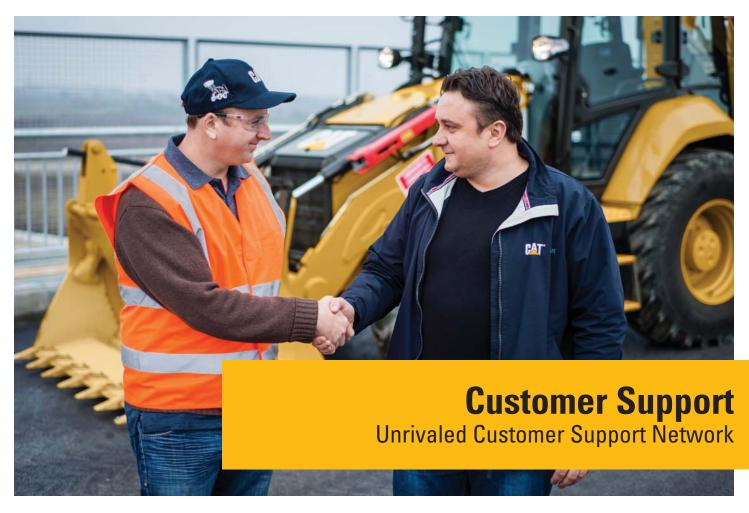
The hood opens to reveal the engine and a unique to Cat hinged cooling pack. The air conditioning pack lifts up and the radiator tilts forward with no tooling required, giving easy access for debris removal whether you are in the workshop or on a job site, keeping cooling performance to an optimum.

Wear Pad Adjustments

The Extendible Stick (E-Stick) is designed to be self lubricating, to minimize the need for operator interaction. The stabilizers and E-Stick all have easily adjustable wear pads that require no disassembly. When wear pad adjustments are necessary, the adjustment bolts are easy to access, taking minutes to complete the adjustment.

Cat Filters

All Cat filters are vertically mounted for spill free servicing and reduced oil contamination. These low micron filters remove microscopic particles from the oil, keeping the engine, transmission and hydraulic system running smoothly for years.



Customer Support Agreements

Your Cat dealer can offer a comprehensive range of CSA's which can be individually tailored to suit your finances and requirements. Dealers can offer a range of options from a full preventative maintenance with $S \cdot O \cdot S^{SM}$ package to a parts only CSA. Protect your valuable investment and know exactly what your monthly payments will be to help you run your business.

Finance

Have you explored the range of options available from your dealer to finance your machine? They can offer a selection of attractive packages tailored to suit your every requirement.

Machine Selection

Your dealer can help you with your machine purchase decision, based on your requirements and help keep operating costs to a minimum. Is the machine you have in mind exactly the best for your job, or could there be a more suitable solution?

Training and Support

Speak to your dealer about additional support. They can advise you on operating techniques for your machines which will minimize wear and tear, maximize productivity, lower owning and operating costs and help you make the most of the fantastic features offered on the Cat Backhoe Loaders.

428F2 Backhoe Loader Specifications

Engine	
	EU Stage IV Standard Offering
Model	C4.4 70 kW Electronic Turbo Intercooled
Rated Power (standard) @ 2,200 rpm	
Gross Power ISO 14396	70 kW/95 hp
Net Power Rating @ 2,200 rpm	
ISO 9249	66 kW/89 hp
EEC 80/1269	66 kW/89 hp
Torque Rise (net) @ 1,400 rpm	56%
Maximum Torque @ 1,400 rpm	438 N·m
Bore	105 mm
Stroke	127 mm
Displacement	4.4 L

• Net power advertised is the power available at the flywheel when the engine is equipped with fan, air cleaner, muffler and alternator.

- No derating required up to 2286 m altitude. Auto derate protects hydraulic and transmission systems.
- Meets EU Stage IV emission standards.

Transmission

Travel speeds of Two Wheel Drive backhoe loader at full throttle, when equipped with 16.9×28 rear tires.

	Power	Power	
	Shuttle	Auto-Shift	(Lock-Up)
Forward			
1st	5.6 km/h	6 km/h	6 km/h
2nd	9.3 km/h	9.6 km/h	9.6 km/h
3rd	21 km/h	12 km/h	12 km/h
4th	40 km/h	20 km/h	20 km/h
5th		27 km/h	25 km/h
6th		40 km/h	40 km/h
Reverse			
1st	5.6 km/h	6 km/h	6 km/h
2nd	9.3 km/h	13 km/h	13 km/h
3rd	21 km/h	27 km/h	27 km/h
4th	40 km/h		

Service Refill Capacities

Cooling System with A/C	22.5 L	
Fuel Tank	160 L	
Engine Oil with Filter	8.8 L	
Diesel Exhaust Fluid	19 L	
Transmission (Power Shuttle)		
AWD	15 L	
Transmission (Auto-Shift)		
AWD	19 L	
Rear Axle	16.5 L	
Planetaries	1.7 L	
Front Axle (AWD)	11 L	
Planetaries	0.7 L	
Hydraulic System	95 L	
Hydraulic Tank	40 L	

Hydraulic System

Туре	Closed Center
Pump Type	Variable Flow, Axial Piston
Maximum Pump Capacity	160 L/min
System Pressure	
Backhoe	250 Bar
Loader	250 Bar

Noise Level

Inside Cab	74 dB(A)
Outside Cab	100 dB(A)

428F2 Backhoe Loader Specifications

Weights*

Weights	
Operating Weight	8425 kg
Operating Weight (Maximum)	11 000 kg
(ROPS Capacity)	
Cab, ROPS/FOPS	129 kg
Auto-Shift Transmission	55 kg
Ride Control	11 kg
Air Conditioning	42 kg
MP Bucket (1.00 m ³)	
with fold-over forks	871 kg
without fold-over forks	611.2 kg
4.3 m Extendible Stick	203 kg
(excludes front counterweight)	
Counterweights	
Base	115 kg
Medium	240 kg
Maximum	460 kg
Minimum Counterweight Recom	mendations – Standard Stick
Loader Bucket	
GP	115 kg
MP	0 kg
Minimum Counterweight Recomm	mendations – Extendible Stick
Loader Bucket	
GP	460 kg
MP	0 kg

*Machine Configuration – standard cab with A/C, AWD standard shift transmission, 1.03 m³ MP loader bucket, 24 inch standard duty hoe bucket, 12.5/80-18 and 16.9-28 tires, no counterweight, 80 kg operator and full fuel tank.

Axles

All Wheel Drive (AWD)

Features

- Heavy-duty rear axle with self adjusting inboard brakes, differential lock and final drives.
- AWD is engaged by front console panel switch or by brake pedal during all-wheel-braking operation. AWD can be engaged on the move, under load, in any gear, forward or reverse. AWD has outer final drives for easy maintenance.
- AWD front axle is pendulum mounted and permanently sealed and lubricated, requiring no daily maintenance. Also features double-acting steering cylinder with 52° steering angle for increased maneuverability.

Axle Ratings	
Front Axle, AWD	
Static	22 964 kg
Dynamic	9186 kg
Rear Axle	
Static	22 964 kg
Dynamic	9186 kg
Steering	
Туре	Front Wheel
Power Steering	Hydrostatic
AWD Cylinder, one (1) Double-acting	
Bore	65 mm
Stroke	120 mm
Rod Diameter	36 mm
Turning Circle	
AWD (inner wheel not braked)	
Outside Front Wheels	8.18 m
Outside Widest Loader Bucket	10.97 m

Brakes

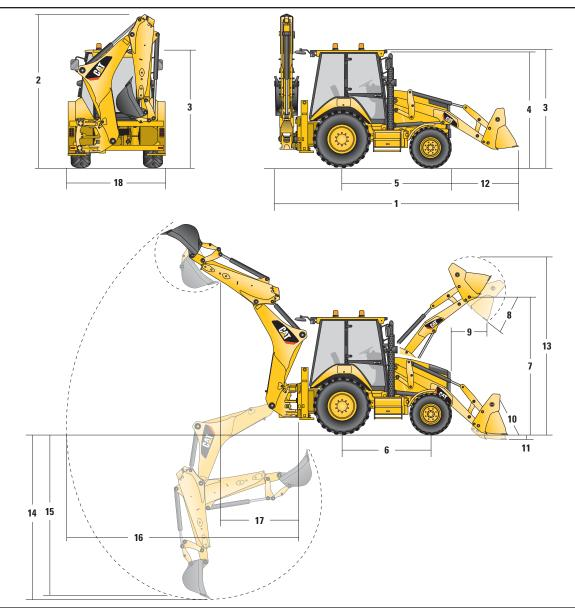
Fully enclosed boosted, hydraulic, multiple discs.

Features

- Inboard oil-immersed, hydraulically actuated multiple Kevlar discs on final drive input shaft.
- Completely enclosed and sealed.
- Self-adjusting.
- Dual foot-operated boosted brake pedals can be interlocked for roading.
- Parking/secondary brakes are independent of the service brake system. Parking brake is mechanically applied through a hand lever located in the right side console.
- Meets ISO 3450:1996 requirements.

428F2 Backhoe Loader Specifications

Machine Dimensions



	GP – 1.0 m ³	MP – 1.03 m ³	MP with forks – 1.03 m ³
1 Overall Length in Roading Position	5734 mm	5734 mm	5734 mm
Overall Transportation Length	5704 mm	5704 mm	5704 mm
2 Overall Transportation Height – 4.3 m	3779 mm	3779 mm	3779 mm
Overall Width	2352 mm	2352 mm	2352 mm
3 Height to Top of Cab/Canopy	2897 mm	2897 mm	2897 mm
4 Height to Top of Exhaust Stack	2744 mm	2744 mm	2744 mm
5 Rear Axle Centerline to Front Grill	2705 mm	2705 mm	2705 mm
6 Wheelbase AWD	2200 mm	2200 mm	2200 mm

Dimensions and performance specifications shown are for machines equipped with 12.5/80-18 SGL front tires, 16.9-28c rear tires, standard cab, standard stick, 24 inch standard duty bucket, and 1.0 m³ GP loader bucket and standard equipment unless otherwise specified.

Loader Bucket Dimensions and Performance

GP – 1.0 m ³	MP – 1.03 m ³	MP with forks – 1.03 m ³
1.03 m ³	1.03 m ³	1.03 m ³
2406 mm	2406 mm	2406 mm
3817 kg	3580 kg	3240 kg
54.82 kN	53.34 kN	50.24 kN
54.84 kN	60.32 kN	58.79 kN
6557 kg	6537 kg	6260 kg
3497 mm	3497 mm	3497 mm
45°	45°	45°
2796 mm	2823 mm	2823 mm
805 mm	731 mm	731 mm
38°	39°	39°
61 mm	94 mm	94 mm
114°	116°	116°
1467 mm	1419 mm	1419 mm
4394 mm	4427 mm	4883 mm
428 kg	611 kg	705 kg
	1.03 m³ 2406 mm 3817 kg 54.82 kN 54.82 kN 54.84 kN 6557 kg 3497 mm 45° 2796 mm 805 mm 38° 61 mm 114° 1467 mm 4394 mm	1.03 m³ 1.03 m³ 2406 mm 2406 mm 3817 kg 3580 kg 54.82 kN 53.34 kN 54.82 kN 60.32 kN 6557 kg 6537 kg 3497 mm 3497 mm 45° 45° 2796 mm 2823 mm 38° 39° 61 mm 94 mm 114° 116° 1467 mm 1419 mm 4394 mm 4427 mm

Backhoe Dimensions and Performance

	Standard Stick – 4.3 m	E-stick Retracted – 4.3 m	E-stick Extended – 4.3 m
14 Digging Depth, SAE Maximum	4278 mm	4281 mm	5274 mm
Digging Depth, Manufacturer's Maximum	4775 mm	4778 mm	5696 mm
15 Digging Depth, 2400 mm Flat Bottom	3893 mm	3897 mm	4966 mm
Digging Depth, 600 mm Flat Bottom	4235 mm	4239 mm	5235 mm
Digging Depth, 600 mm Flat Bottom, Manufacturer's	4748 mm	4753 mm	5696 mm
Reach from Rear Axle Centerline at Ground Line	6739 mm	6744 mm	7670 mm
16 Reach from Swing Pivot at Ground Line	5649 mm	5654 mm	6580 mm
Maximum Operating Height	5691 mm	5692 mm	6297 mm
Loading Height	4016 mm	4025 mm	4630 mm
17 Loading Reach	1669 mm	1617 mm	2475 mm
Swing Arc	180°	180°	180°
Bucket Rotation	205°	205°	205°
18 Stabilizer Overall Width	2352 mm	2352 mm	2352 mm
Bucket Dig Force	63.44 kN	63.42 kN	63.42 kN
Stick Dig Force	36.17 kN	36.90 kN	26.98 kN

Standard and Optional Equipment

Standard and Optional equipment may vary. Consult your Cat dealer for details.

	Standard	Optional		Standard	Optiona
Cab ROPS and FOPS		-	Field Installed Attachments		
Cab, Deluxe	_	\checkmark	Powered Side Shift (PSS)		\checkmark
Cab, Standard	\checkmark		Boom Sticks and Linkages – Backhoe		
*See Cab Options Page			Quick Coupler, Hydraulic		\checkmark
Tires/Steering/Brakes			Quick Coupler, Mechanical		\checkmark
All Wheel Drive	\checkmark		Stick, Extending (4.26 m)		\checkmark
100% Differential Lock	\checkmark		Stick, Standard (4.26 m)	\checkmark	
Hydraulic Boosted Brakes (dual pedals)	\checkmark		Transport Lock, Swing	\checkmark	
Tires 26 inch	\checkmark		Transport Lock, Boom	\checkmark	
Tires 28 inch		\checkmark	Boom Sticks and Linkages – Loader		
Engine/Transmission			Loader Cutting Edge (2 pieces)		\checkmark
Battery 750 CCA, Maintenance Free	\checkmark		Hydraulics		
(standard)			Hydraulic Pump (160 L/min)	✓	_
Battery 750 CCA, Maintenance Free (heavy duty)		\checkmark	Hydraulic Quick Disconnects (twist to connect)		\checkmark
Hinged Radiator Unit for Simple	\checkmark		Side Shift Lock (electro-hydraulic)	\checkmark	
Debris Removal	✓		Hydraulic Oil Cooler	\checkmark	
ECO Mode (Auto-Shift only)			Hydraulics – Backhoe		
Engine 70 kW (95 hp) Cat C4.4 ACERT	√		Hydraulic Lines, 1-Way		✓
Engine Block Heater			Hydraulic Lines, 2-Way		✓
Jump Start Connector		\checkmark	Hydraulics – Loader		
Transmission, 4-Speed Manual	✓		Loader Kickout, Float	✓	_
Transmission, 6-Speed Automatic		✓	Loader Kickout, Return to Dig	\checkmark	
Transmission, 6-Speed Automatic (torque lock-up)		\checkmark	Auto Ride Control		✓
Input			Parallel Lift	\checkmark	
Controls, Mechanical Lever	√		Electrical		
Power Steering, Hydrostatic			Product Link, Cellular		✓
Other Attachments			Product Link, Satellite		\checkmark
Counterweight, 115 kg		\checkmark	Reversing Alarm	\checkmark	
Counterweight, 240 kg		✓	Stabilizer Alarm	\checkmark	
Counterweight, 460 kg		\checkmark	Beacon, Strobe		\checkmark
Front Fenders		✓	Beacon, Rotating		\checkmark
Street Pads, Stabilizers		\checkmark			
Tool Storage Box	√				
Transport Tie-Downs	√				
Guards					
Guard, Teeth (GP/MP)	_	✓			
Guard, Driveshaft		√			
Guard, Tail Lights		✓			
Loader Safety Brace	√				
Object Handling Kit		✓			

Cab Options

	Standard	Deluxe
Air Recirculation Control	_	√
Air Conditioning	Optional	Optional
Auto-Up Stabilizers	_	✓
Beacon Socket (×2)	√	\checkmark
Brake Pedals Operable Independently and Interlocked	~	\checkmark
Cab Heater	\checkmark	√
Cab Internal Light	\checkmark	√
Cab Internal Light (courtesy)	_	√
Cup Holders (×2)	✓	\checkmark
Differential Lock Button on Loader Control	✓	\checkmark
Entry Level Radio	Optional	Optional
Face Fan	Optional	Optional
Front and Rear Side Opening Windows	\checkmark	\checkmark
Front Headlights*	\checkmark	✓
Full Width Perforated Sun Visor	√	√
Fully Adjustable Work Lights (×8)	√	\checkmark
Gauge Cluster with LCD Display	\checkmark	\checkmark
Horn Front	\checkmark	\checkmark
Horn Rear	\checkmark	\checkmark
Instrument Panel Vandal Guard	\checkmark	\checkmark

	Standard	Deluxe
Internal Power Socket (×1)	\checkmark	\checkmark
Kickdown Function on Loader Control	\checkmark	\checkmark
Left Hand Storage Console	\checkmark	✓
Premium Radio	Optional	Optional
Rear Tail Lights (LED)	\checkmark	\checkmark
Removable Floor Mat	\checkmark	\checkmark
Safety Lock, Hydraulics	\checkmark	\checkmark
Safety Lock, Transmission	\checkmark	\checkmark
Seat, Deluxe Fabric		\checkmark
Seat, Deluxe Fabric Heated	Optional	Optional
Seat, Fabric	\checkmark	_
Security Keypad	Optional	Optional
Self Cancelling Directional Indicators	\checkmark	\checkmark
Steering Wheel Column, Tilt and Telescopic Adjustment		\checkmark
Steering Wheel Column, Tilt	✓	_
Transmission Neutralizer on Loader Control	~	√
Throttle, Foot	\checkmark	\checkmark
Throttle, Hand	\checkmark	\checkmark
Window Wiper Front and Rear	\checkmark	\checkmark

*May vary depending on region

For more complete information on Cat products, dealer services, and industry solutions, visit us on the web at **www.cat.com**

© 2015 Caterpillar All rights reserved

Materials and specifications are subject to change without notice. Featured machines in photos may include additional equipment. See your Cat dealer for available options.

CAT, CATERPILLAR, SAFETY.CAT.COM, their respective logos, "Caterpillar Yellow" and the "Power Edge" trade dress, as well as corporate and product identity used herein, are trademarks of Caterpillar and may not be used without permission.

VisionLink is a trademark of Trimble Navigation Limited, registered in the United States and in other countries.

AEHQ7428 (07-2015)

